

Tummy Ache

A hilarious game for all the family. Try to put together an edible meal on the place setting, but beware of making yucky combinations that will cause a **tummy ache!**

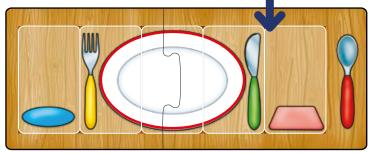


Contents

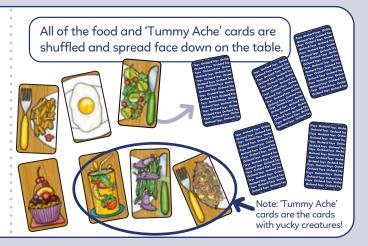
• 4 three-piece place setting boards • 30 cards (20 food cards, 10 'Tummy Ache' cards)

Setting up the game

Each player assembles a place setting board.

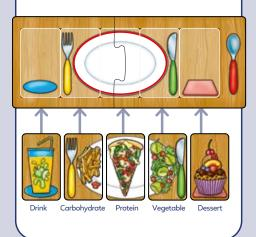


Please note: there are four different coloured plates.





The youngest player starts. Turn over a card from the table and place it on the **correct space** on your place setting.



2 'Tummy Ache' cards

If you turn over a yucky 'Tummy Ache' card, all the players must shout,

"Tummy ache!"

If the correct space on your board is already filled with a food card, the 'Tummy Ache' card is discarded.

If the correct space is empty, then you must place the 'Tummy Ache' card on that space until it can be replaced with a 'normal' food card.



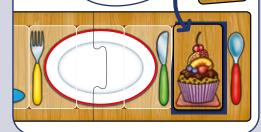


3 Swapping food cards

If you turn over a food card and the correct space is already filled with another food card, you can choose which card you would like to keep and discard the one you don't want. For example, you might prefer to have a fruit salad

Swap? You choose!

instead of a cupcake!



4

Replacing 'Tummy Ache' cards

If you turn over a card and the correct space is already filled with a 'Tummy Ache' card, you can replace the 'Tummy Ache' card with the food card and discard it.





Discarded cards

Discarded cards must be placed face up in a pile. Players may then choose to take a card from either those spread face down on the table or the discard pile.





The winner

The winner is the first player to fill their place setting board with five food cards to make an edible meal.

