

Red Dog, Blue Dog

A first colour lotto.

Be the first to match the pictures on the cards to the ones on your playing board in this colourful lotto game.

Contents

• 4 playing boards • 24 picture cards



Each player chooses a playing board.












Spread the picture cards face down on the table.









If the card does not **match** a picture on your board, show it to the other players and return it face down to the table.

Play passes to the next player.



The winner is the first player to fill all the spaces on their board with matching picture cards.



For younger players

Sorting Activity

Spread the cards out on the table, face upwards.

You can then ask your child to find all cards of the same type e.g. all the cards with something blue on them, or all the cards with pictures of teddies etc.

For older players

- Each player chooses a playing board.
- The picture cards are shuffled and placed in a central pile, face down on the table.
- The youngest player starts.
- Take the top card from the pile and show it to the other players.
- If a player has a matching picture, they read the picture's description out loud and place the card over the space on their playing board.
- Play continues until one player wins the game by filling their playing board with matching cards.

